
# The Ultimate Guide to Preparing for College: A Step-by-Step Blueprint for Success

Preparing for college can be a daunting task, but with the right guidance, you can make the process smooth and stress-free. This comprehensive guide will provide you with a step-by-step blueprint to help you get ready for the next chapter of your academic journey.



#### How to Prepare for College

🜟 🚖 🚖 🌟 🛔 5 ou	t	of 5
Language	;	English
File size	;	1344 KB
Text-to-Speech	;	Enabled
Screen Reader	;	Supported
Enhanced typesetting	:	Enabled
Word Wise	:	Enabled
Print length	:	24 pages
Lending	;	Enabled



#### **Step 1: Academic Preparation**

Your academic performance in high school will play a major role in determining your eligibility for college. Here are some tips to help you excel academically:

 Take challenging courses. Colleges want to see that you are ready for the rigors of higher education. Take a mix of honors, AP, and IB courses to demonstrate your academic abilities.

- Maintain a high GPA. Your GPA is one of the most important factors that colleges will consider when making admissions decisions. Aim to earn a GPA of 3.5 or higher to increase your chances of getting into your top choice schools.
- Score well on standardized tests. The SAT and ACT are standardized tests that colleges use to assess your academic skills. Aim to score in the top 25% of test takers to improve your chances of admission.
- Get involved in extracurricular activities. Extracurricular activities show colleges that you are well-rounded and have interests outside of the classroom. Participate in clubs, sports, or volunteer activities to make yourself a more attractive candidate.

#### Step 2: College Search

Once you have a strong academic foundation, it's time to start thinking about which colleges you want to apply to. Here are some factors to consider when choosing a college:

- Location. Do you want to attend college close to home or far away?
  Consider the climate, culture, and cost of living in different areas.
- Size. Do you want to attend a large university or a small college?
  Large universities offer more resources and opportunities, but they can also be more competitive and impersonal. Small colleges offer a more intimate and supportive learning environment.
- Academics. What do you want to study in college? Make sure the colleges you apply to offer strong programs in your field of interest.
- Cost. College can be expensive, so it's important to factor in the cost of tuition, fees, and living expenses when making your decision.

#### **Step 3: College Applications**

Once you have a list of colleges you want to apply to, it's time to start working on your applications. Here are some tips to help you write a strong college application:

- Start early. The college application process can be lengthy, so it's important to start working on your applications early. Give yourself plenty of time to gather all the necessary materials and write a thoughtful personal statement.
- Get organized. Keep track of all the deadlines, requirements, and materials you need for each college application. Use a spreadsheet or checklist to stay organized and avoid missing any important deadlines.
- Write a strong personal statement. The personal statement is your chance to tell colleges who you are and why you want to attend their school. Take your time writing your personal statement and make sure it is well-written and error-free.
- Get feedback on your applications. Ask your teachers, counselors, or parents to review your college applications and provide feedback. This will help you identify any areas that need improvement.

#### Step 4: College Admissions

Once you have submitted your college applications, it's time to wait for the admissions decisions. Here are some tips to help you manage the college admissions process:

Be patient. The college admissions process can take several months.
 Don't get discouraged if you don't hear back from all of your colleges

right away.

- Check your email and applications regularly. Colleges will communicate with you via email and through their online application portals. Make sure to check your email and applications regularly for updates on your application status.
- Respond to admissions offers promptly. If you are accepted to a college, you will need to respond to the offer of admission by the deadline. Be sure to read the offer of admission carefully and understand all of the terms and conditions.


#### Step 5: College Preparation

Once you have been accepted to college, it's time to start preparing for the next chapter of your academic journey. Here are some tips to help you prepare for college:

- Visit your college. If possible, visit the college campus before you start classes. This will give you a chance to get a feel for the campus and meet some of the students and faculty.
- Buy your textbooks. Make sure you have all of the required textbooks for your classes before the semester starts. You can buy textbooks online, at the college bookstore, or from other students.
- Find a place to live. If you are not living at home, you will need to find a place to live near campus. There are many different housing options available, so be sure to research your options and find a place that fits your needs and budget.
- Get involved on campus. There are many ways to get involved on campus, such as joining clubs, playing sports, or volunteering. Getting

involved on campus is a great way to meet new people and make friends.


Preparing for college can be a challenging but rewarding experience. By following the steps outlined in this guide, you can make the process smooth and stress-free. Remember to start early, stay organized, and be proactive throughout the college preparation process. With hard work and dedication, you can achieve your goal of attending college and earning a degree.



#### How to Prepare for College


🚖 🚖 🚖 🊖 👌 OI	ut of 5
Language	: English
File size	: 1344 KB
Text-to-Speech	: Enabled
Screen Reader	: Supported
Enhanced typesetting	g: Enabled
Word Wise	: Enabled
Print length	: 24 pages
Lending	: Enabled

DOWNLOAD E-BOOK



### Seduced by the General: A Captivating Historical Romance by India Norfleet

In the tumultuous era of the American Revolutionary War, where the fate of a nation hung in the balance, India Norfleet's "Seduced by the...



## The Da Vinci Code: A Literary Odyssey into the World of Mystery and Symbolism

A captivating image of The Da Vinci Code novel, featuring a close-up of the iconic cover art with its enigmatic symbols. In the realm of literature, few novels have captured...